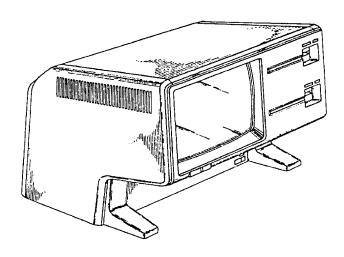
Illustrated Parts List



Source

Lisa Level I Technical Procedures Illustrated Parts List October 1988 Apple Computer, Inc.





LISA/MACINTOSH XL ILLUSTRATED PARTS LISTS

TABLE OF CONTENTS

Section 1. Lisa 1.0 Illustrated Parts List			
Chassis 3 Top Assembly Video Assembly Chassis 1 Disk Drive Assembly Card Cage CPU Board I/O Board	• • • •		.1.3 .1.5 .1.7 .1.9 .1.11
Section 2. Lisa 2 Illustrated Parts List			
Front Bezel Top Assembly Chassis 4 Video Assembly Chassis 2 Chassis 1 Disk Drive Assembly Card Cage CPU Board I/O Board Section 3. Macintosh XL Illustrated Parts List			.2.3 .2.5 .2.7 .2.9 .2.11 .2.13 .2.15
Front Bezel Top Assembly Chassis 4 Video Assembly Chassis 2 Chassis 1 Disk Drive Assembly Card Cage CPU Board			3.3.5 3.5.3.7 3.9 3.11 3.13 3.15 3.17
	e	nd	3.22





Lisa 1.0 Technical Procedures

Section 1

Illustrated Parts List

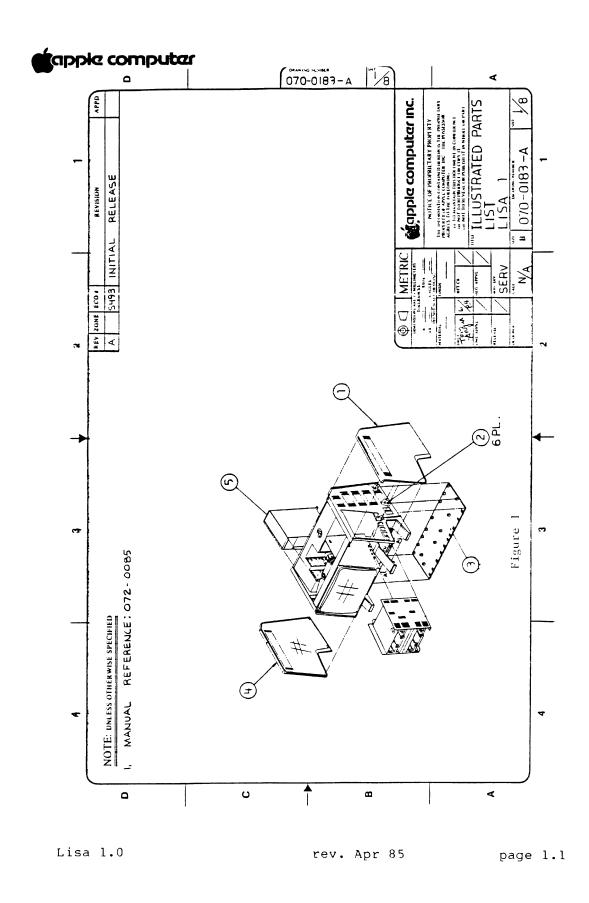
The figures and lists below include all piece parts that can be purchased separately from Apple for the Lisa 1.0, along with their part numbers. These are the only parts available from Apple. Refer to your Apple Servic® Programs manual for prices.

Contents:

Chassis 3	1.1
Top Assembly	1.3
Video Assembly	1.5
Chassis l	1.7
Disk Drive Assembly	1.9
Card Cage	1.11
CPU Board	1.13
I/O Board	1.15

Lisa 1.0 rev. Apr 85 page 1.0







rappie computer

LISA 1.0 CHASSIS 3 (Figure 1)

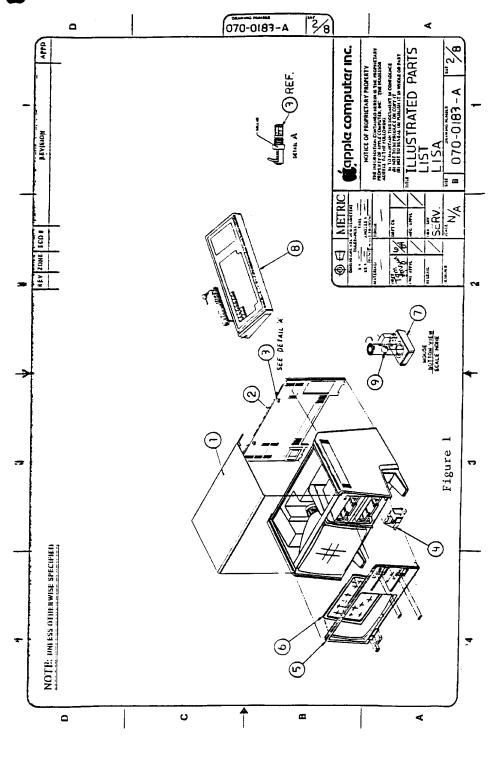
Item	Part No.	Description
1 2 3	815-4073 430-3001 815-4090	Right Side Plastic Bottom Pan Screw, Tap 6-20x().375 Bottom Pan
4	815-4074	Left Side Plastic
5	661-93108	Lisa 1.0/2.0 Power Supply

Lisa 1.0 rev. Apr 85 page 1.2





Sapple computer



Lisa 1.0

rev. Jun 85

page 1.3



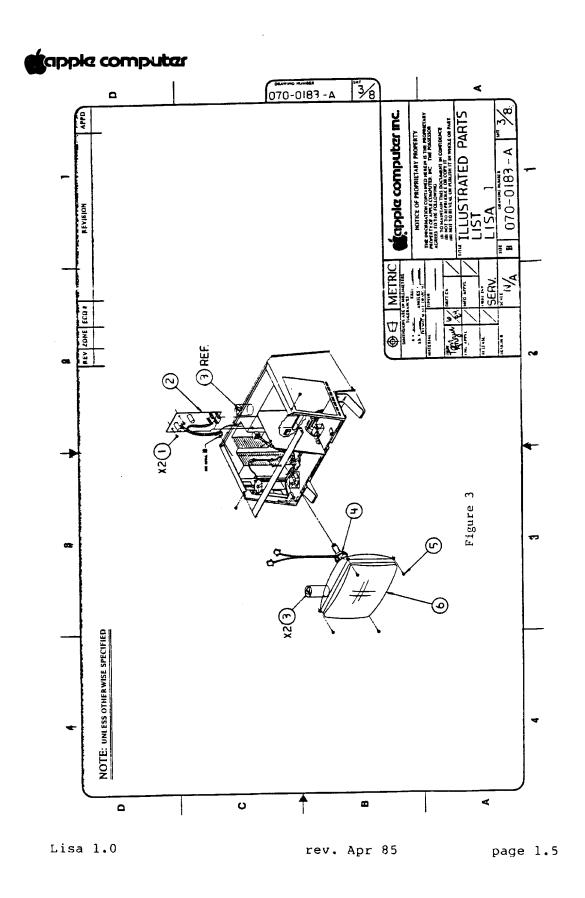


rapple computer

LISA 1.0 TOP ASSEMBLY (Figure 2)

Item	Part No.	Description
1	815-4075	Top Cover Plastic
2	620-5105	Subassembly, Back
3	830-0051	Fastener, 1/4 Turn
4	076-0104	Lisa/Macintosh XL Soft Switch Assembly
5	620-5127	Lisa 1.0 Bezel Subassembly
6	620-6112	Glare Screen Assembly
7	661-93111	Lisa Mouse
8	661-93109	Lisa/Macintosh XL Keyboard
9	699-8001	Rubber Coated Mouse Ball







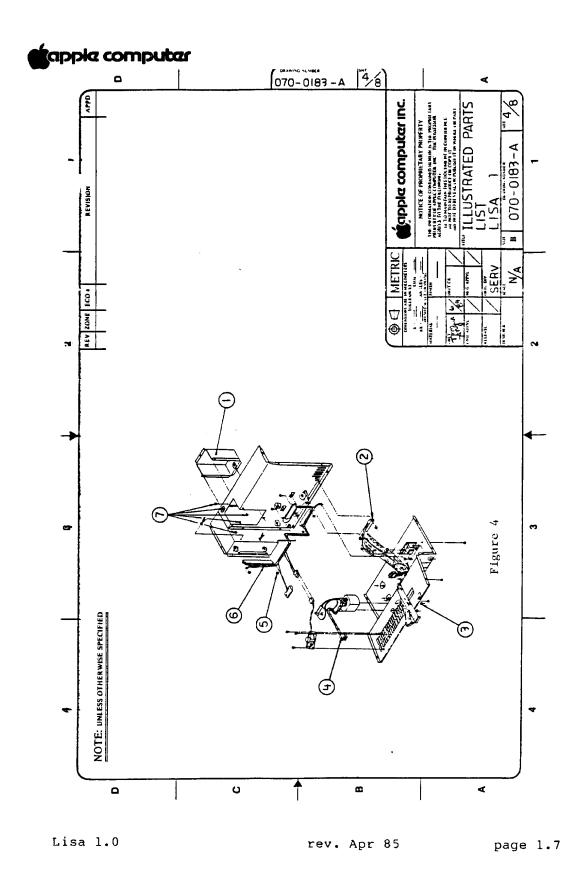
apple computer

LISA 1.0 VIDEO ASSEMBLY (Figure 3)

Item	Part No.	Description
1	400-1603	Video Board Screw, 6-32x3/16
2	661-93107	Lisa/Macintosh XL Video Board
3	825-4002	Label, Danger
4	159-0015	Magnet, Yoke Trim
	159-0020	Magnet, Yoke, Yellow
	159-0021	Magnet, Yoke, Red
	159-0022	Magnet, Yoke, Green
	159-0023	Magnet, Yoke, Blue
5	450-0020	Serrated Washer CRT 8-32x0.375
6	076-0105	Lisa/Macintosh XL CRT Yoke Assembly









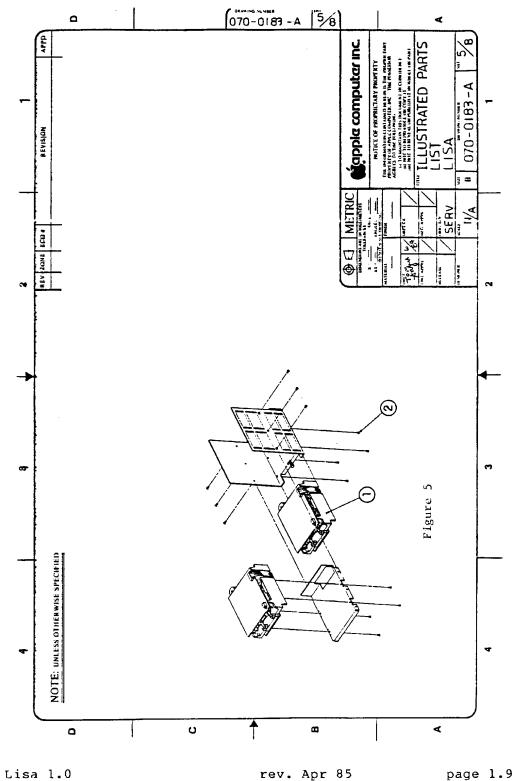
apple computer

LISA 1.0 CHASSIS 1 (Figure 4)

Item	Part No.	Description
1	805-4008	CRT Cup
2	591-0002	Cable Assembly, Disk Drive, Lisa 1.0/2.0
3	835-0181	<pre>Nut/Washer Assy, M3 0.5, Lisa/Macintosh XL Flyback</pre>
4	076-0106	Lisa/Macintosh XL Flyback Transformer
5	835 - 0150	Nut/Washer Assy, Card Cage Chamber
6	591-0003	Cable Assembly, Power, Lisa 1.0
7	400-1603	Video Board Screw, 6-32x3/16



rapple computer



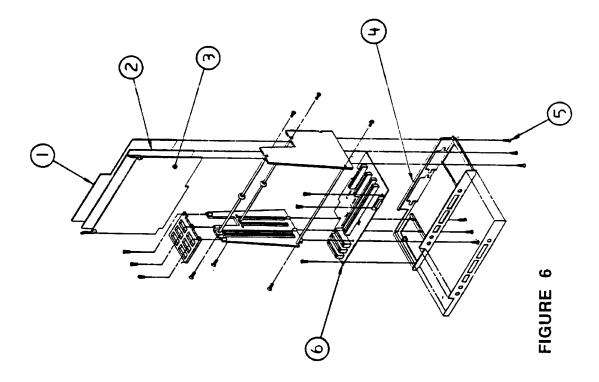


LISA 1.0 DISK DRIVE ASSEMBLY (Figure 5)

Item	Part No.	Description
1 2	661-93110 400-3604	Lisa 1.0 Drive Module Disk Drive Screw, 6-32x1/4

rev. Apr 85 page 1.10 Lisa 1.0





Lisa 1.0 rev. Jun 87 page 1.11





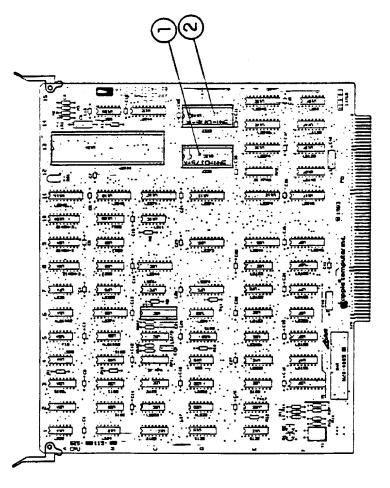
LISA 1.0 CARD CAGE (Figure 6)

Item	Part No.	Description
1	661-93105	Lisa/Macintosh XL Memory Board
2	661-93103	Lisa/Macintosh XL CPU Card
3	661-93104	Lisa 1.0 I/O Board
4	805-4046	Lisa 1.0/2.0 Card Cage Chassis
5	400-1405	Card Cage Screw, 4-40 x 5/16
6	661-93106	Lisa 1.0/2.0 Motherboard

rev. Jun 87 page 1.12 Lisa 1.0







Lisa 1.0 rev. Apr 85 page 1.13







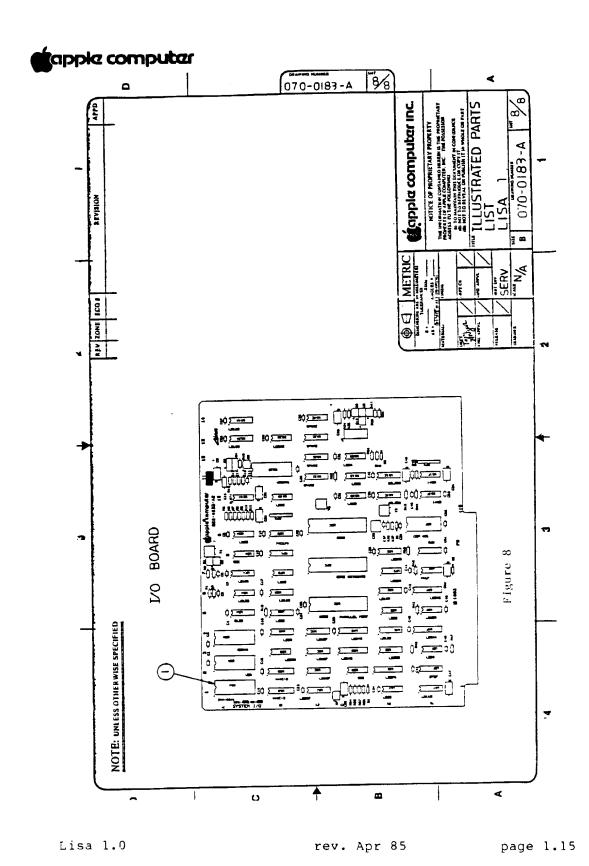
LISA CPU BOARD (Figure 7)

Item	Part No.	Description
1	341-0175	Boot ROM, High 64K
2	341-0176	Boot ROM, Low 64K

Lisa 1.0 rev. Jun 85 page 1.14







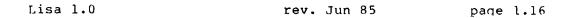




LISA I/O BOARD (Figure 8)

Item Part No. Description

1 341-0138 Disk Controller ROM







Lisa 2 Technical Procedures Section 2

Illustrated Parts List

The figures and lists below include all piece parts that can be purchased separately from Apple for the Lisa 2, along with their part numbers. These are the only parts available from Apple. Reter to your Apple Service Programs manual for

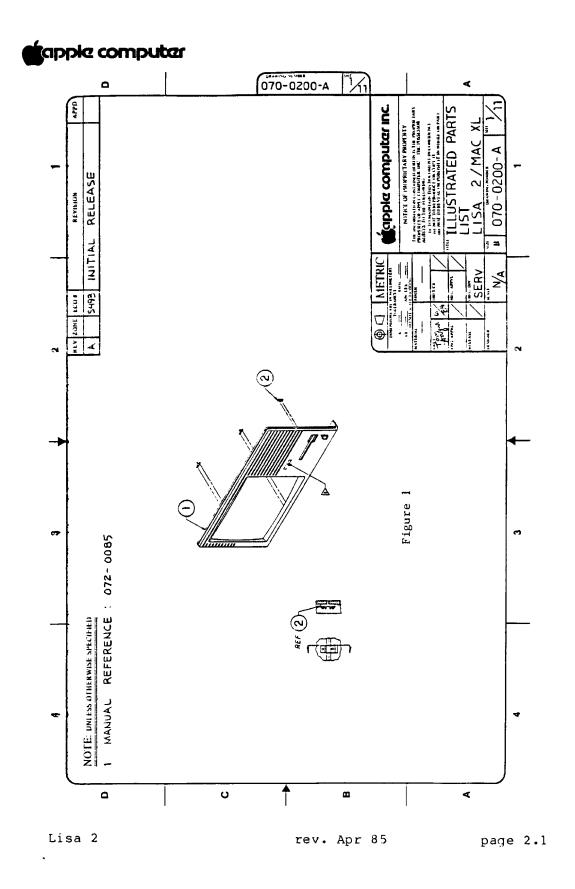
Contents:

Front Bezel	2.1
Top Assembly	2.3
Chassis 4	2.5
Video Assembly	
Chassis 2	2.9
Chassis l	2.11
Disk Drive Assembly	2.13
Card Cage	2.15
CPU Board	2.17
I/O Board	2 10













LISA 2 FRONT BEZEL (Figure 1)

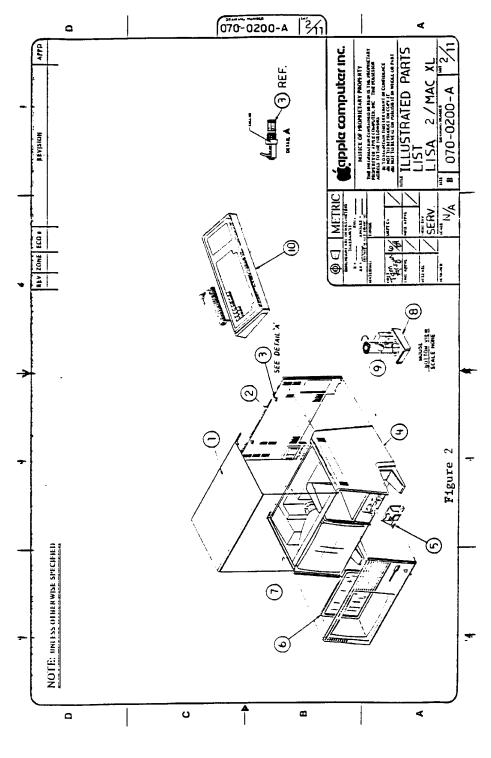
Item	Part No.	Description
1	620-5136	Lisa 2.0/Macintosh XL Bezel
Subass	embly	
2	815-4120	Lens, Bezel LED

rev. Apr 85 page 2.2 Lisa 2





Kapple computer



Lisa 2 rev. Jun 85 page 2.3



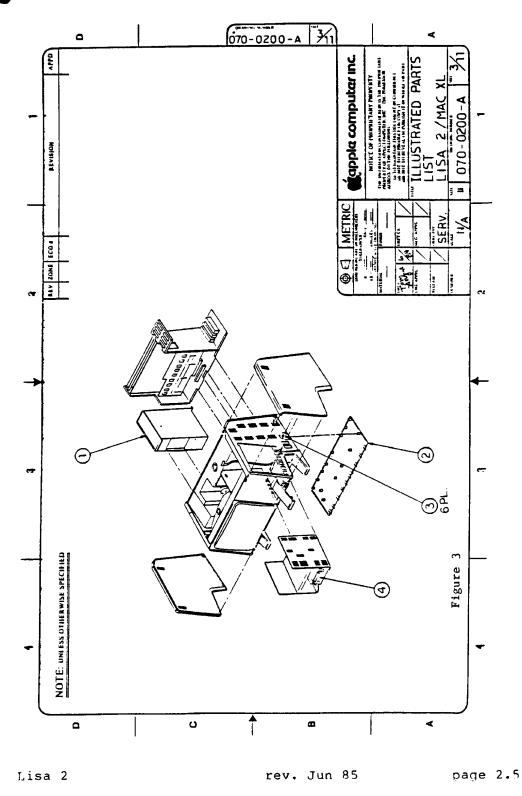
tapple computer

LISA 2 TOP ASSEMBLY (Figure 2)

Item	Part No.	Description
1	815-4075	Top Cover Plastic
2	620-5105	SubAssembly, Back Lisa
3	830-0051	Fastener, 1/4 Turn
4	815-4073	Right Side Plastic
5	076-0104	Lisa/Macintosh XL Soft Switch Assembly
6	620-6112	Glare Screen Assembly
7	815-4074	Left Side Plastic
ಕ	661-93111	Lisa 1.0/2.0 Mouse
9	699-8001	Rubber Coated Mouse Ball
10	661-93109	Lisa/Macintosh XL Keyboard



mapple computer





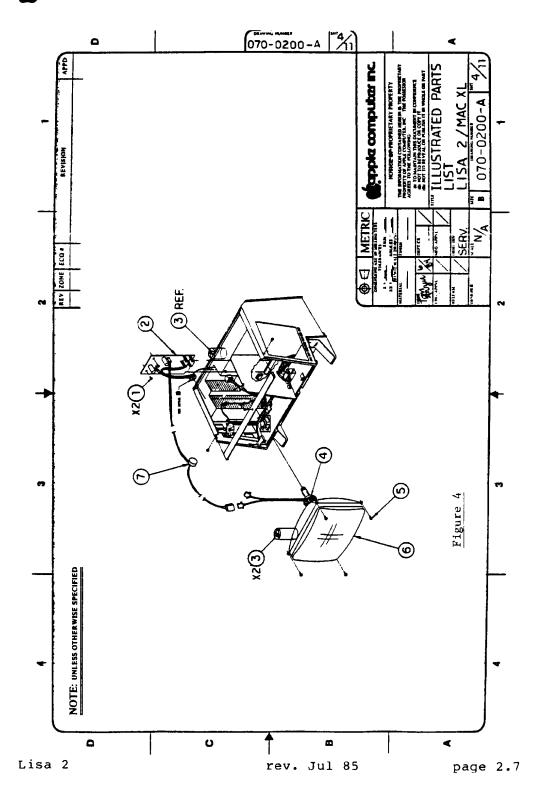
rapple computer

LISA 2 CHASSIS 4 (Figure 3)

Item	Part No.	Description
1	661-93108	Lisa 1.0/2.0 Power Supply
2	815-4090	Bottom Pan
3	430-3001	Screw Tap 6-20x0.375, Bottom Pan
4	661-76156	Micro Disk Mech Assembly



gapple computer





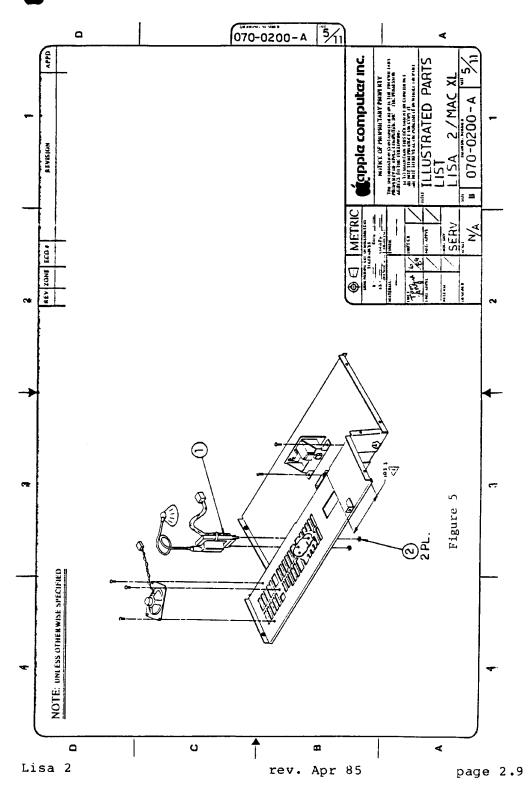
rapple computer

LISA 2 VIDEO ASSEMBLY (Figure 4)

Item	Part No.	Description
1 2	400-1603 661-93107	Video Board Screw, 6-32x3/16 Lisa/Macintosh XL Video Board
3	825-4002	Label, Danger
4	159-0015 159-0020 159-0021 159-0022 159-0023	Magnet, Yoke, Trim Magnet, Yoke, Yellow Magnet, Yoke, Red Magnet, Yoke, Green Magnet, Yoke, Blue
5	450-0020	Serrated Washer CRT 8-32x0.375
6 7	076-0105 699-0346	Lisa/Macintosh XL CRT Yoke Assembly Transformer



apple computer







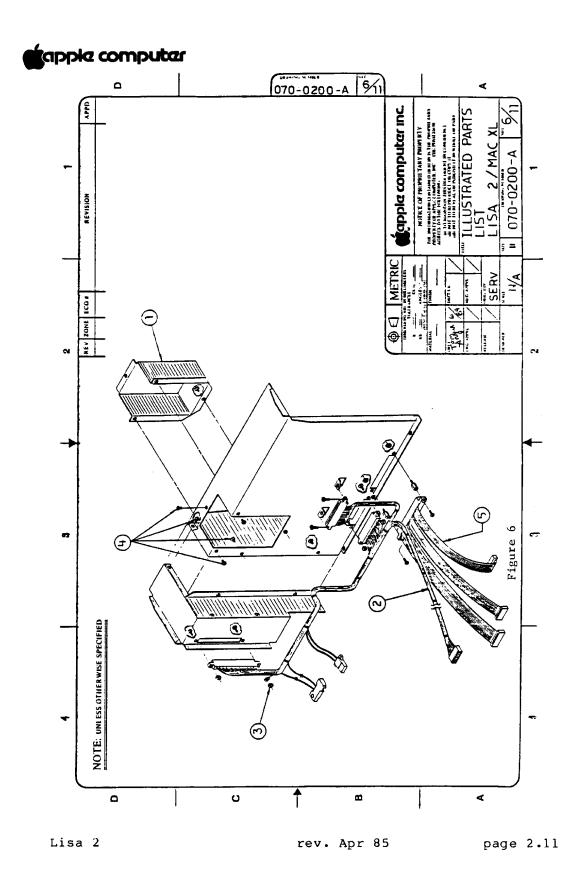
LISA 2 CHASSIS 2 (Figure 5)

Item	Part No.	Description
1	076-0106 835-0181	Lisa/Macintosh XL Flyback Transformer Nut/Washer Assembly M3 0.5,
2	833-0181	Lisa/Macintosh XL Flyback

Lisa 2 rev. Apr 85 page 2.10







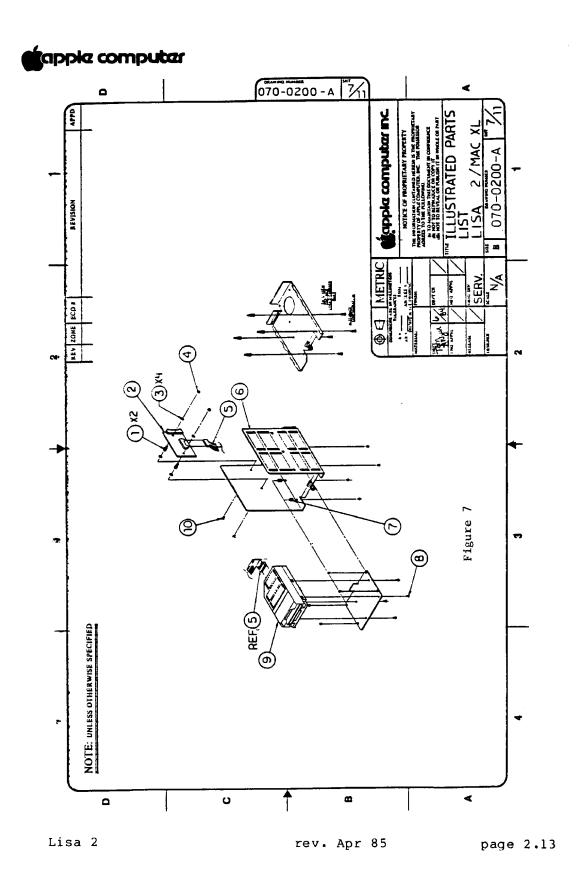


rapple computer

LISA 2 CHASSIS 1 (Figure 6)

Item	Part No.	Description
1	805-4008	CRT Cup
2	591-0020	Power Cable, 2.0/Macintosh XL
3	835-0159	Nut, Washer Assembly Card Cage Chamber
4	400-1603	Video Board Screw, 6-32x3/16
5	591-0002	Drive Cable, 1.0/2.0



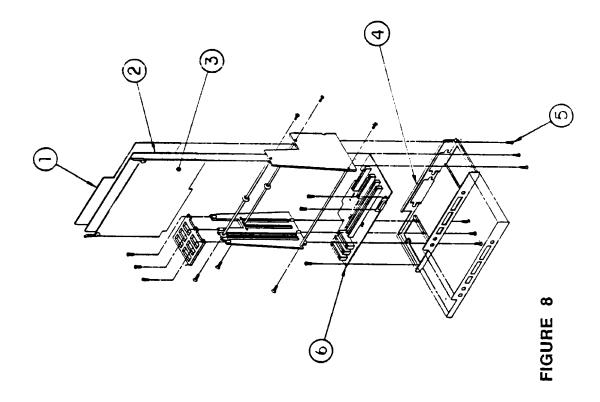




LISA 2 DISK DRIVE ASSEMBLY (Figure 7)

Item	Part No.	Description
1	860-0210	Micro Disk Adapter Standoff
2	661-93194	Drive Adapter Card
3	860-0251	Washer, Internal Tooth #6
4	835-0116	Nut, Hex Size 6, Microdisk Adapter PCB
5	590-0086	Micro Disk Adapter Cable
6	805-4052	Micro Disk Drive Carrier
7	860-0009	Micro Disk Drive Standoff
8	■ 410-1306	Micro Disk Drive Screw M3x0.5x6mm
9	661-76156	Micro Disk Mechanical Assembly
10	400-3604	Disk Drive Screw, 6-32x1/4





Lisa 2 rev. Jun 87 page 2.15





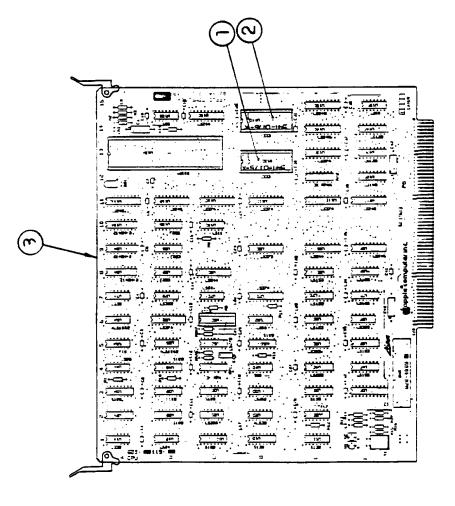
LISA 2 CARD CAGE (Figure 8)

Item	Part No.	Description
1	661-93105	Lisa/Macintosh XL Memory Board
2	661-93103	Lisa/Macintosh XL CPU Card
3	661-93198	Lisa 2.0 I/O Board
4	805-4046	Lisa 1.0/2.0 Card Cage Chassis
5	400-1405	Card Cage Screw, 4-40 x 5/16
6	661-93106	Lisa 1.0/2.0 Motherboard

Lisa 2 rev. Jun 87 page 2.16







Lisa 2 rev. Jul 85 page 2.17







LISA/MACINTOSH XL CPU BOARD (Figure 9)

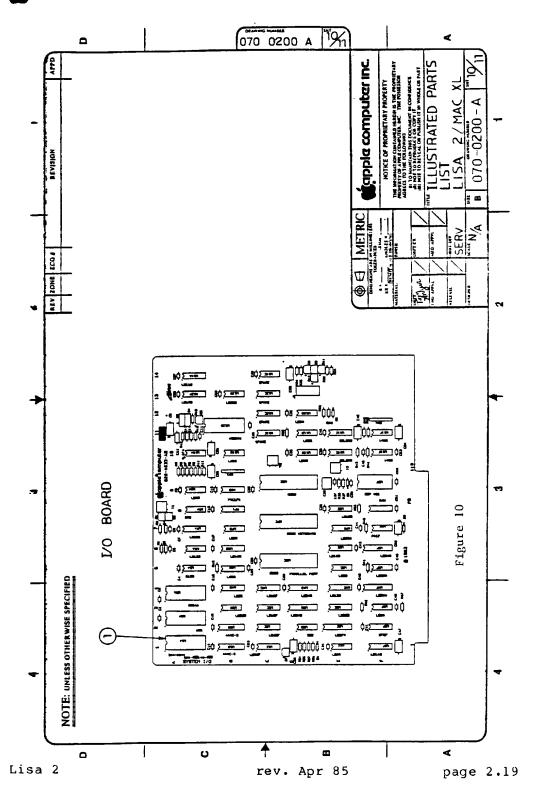
Item	Part No.	Description
1	341-0175	Boot ROM, High 64K
2	341-0176	Boot ROM, Low 64K
3	661-93103	Lisa/Macintosh XL CPU Card

Lisa 2 rev. Jul 85 page 2.18





tappka computar



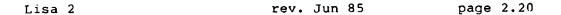


rappie computer

LISA 2 I/O BOARD (Figure 10)

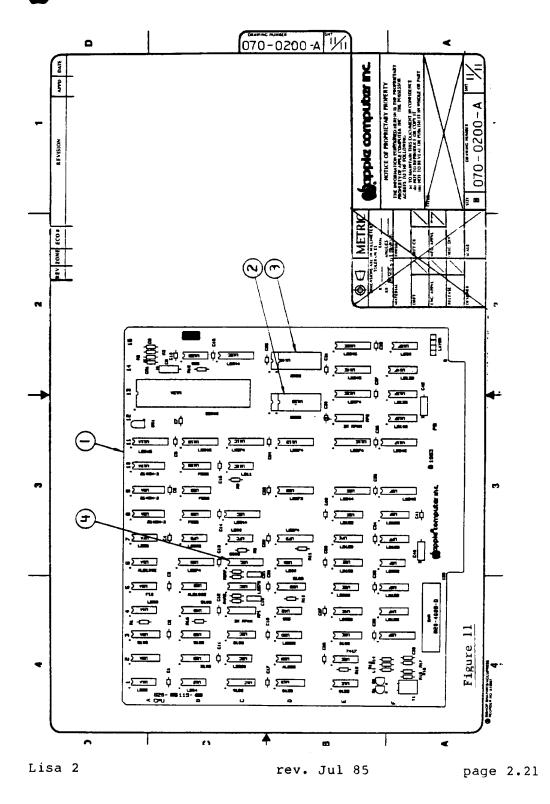
Part No. Description

341-0290 Disk Controller ROM, Lisa 2 1





Eapple computer







LISA 2 - MODIFIED CPU CARD (Figure 11)

Item	Part No.	Description
1	661-0298	Macintosh XL Modified CPU Card
2	341-0347	Boot ROM, High
3	341-0346	Boot ROM, Low
4	341-0348	Video ROM





Macintosh XL Technical Procedures

Section 3

Illustrated Parts List

The figures and lists below include all piece parts that can be purchased separately from Apple for the Macintosh XL, along with their part numbers. These are the only parts available from Apple. Refer to your Apple Service Programs manual for prices.

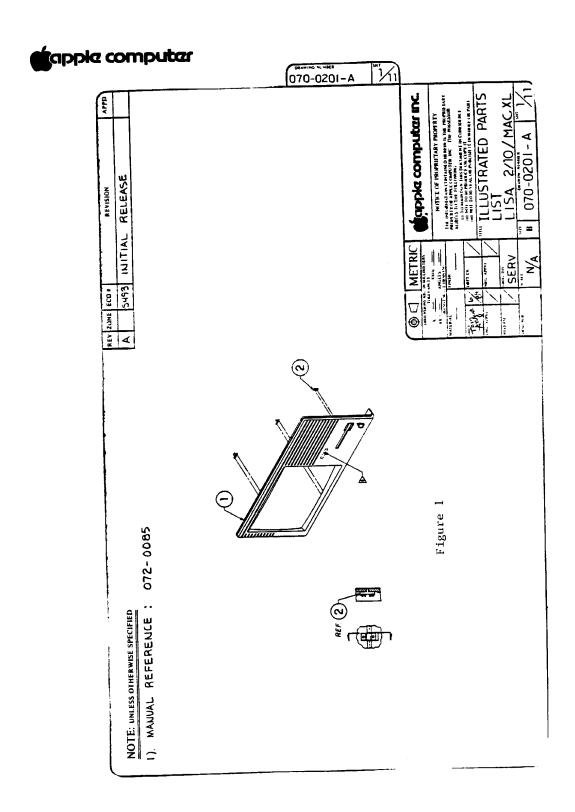
Contents:

Front Bezel	3.1
Top Assembly	3.3
Chassis 4	3.5
Video Assembly	3.7
Chassis 2	3.9
Chassis 1	3.11
Disk Drive Assembly	
Card Cage	
CPU Board	3.17
I/O Board	3.19

Macintosh XL rev. Apr 85 page 3.0







Macintosh XL

rev. Apr 85 page 3.1





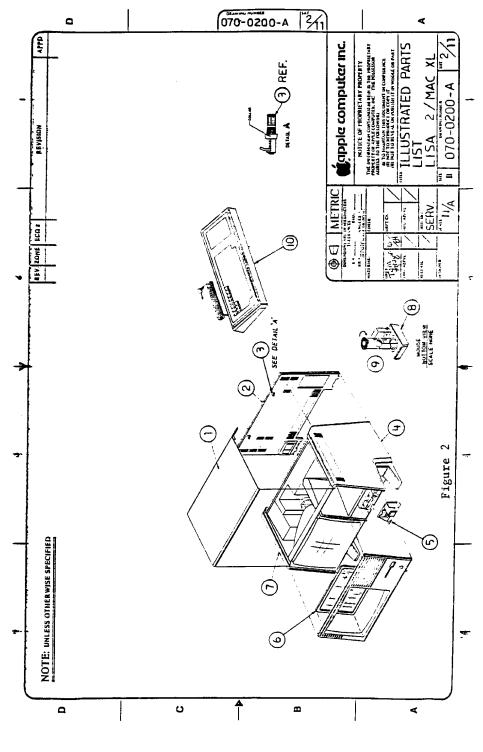


MACINTOSH XL FRONT BEZEL (Figure 1)

Item	Part No.	Description
1	620-5136	Lisa 2.0/Macintosh XL Bezel Subassembly
2	815-4120	Lens, Bezel LED



tapple computer



Macintosh XL

rev. Jun 85

page 3.3





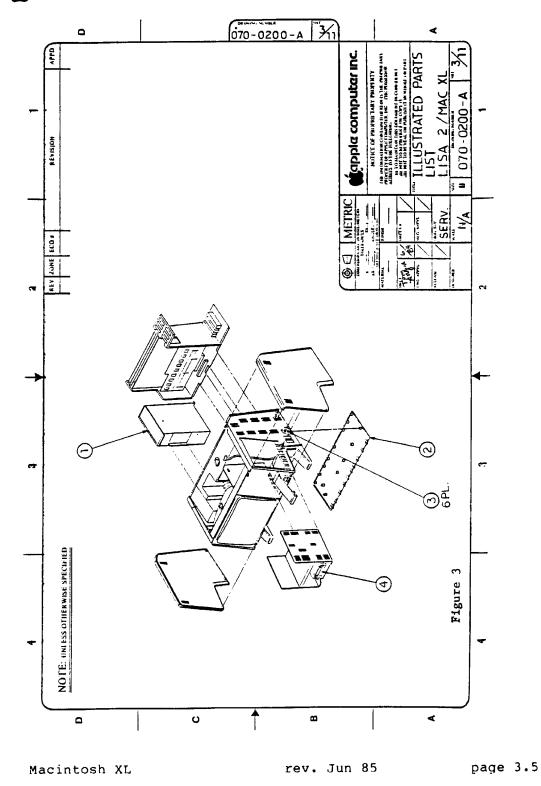
Kappka computar

MACINTOSH XL TOP ASSEMBLY (Figure 2)

Item	Part No.	Description
1	815-4075	Top Cover Plastic
2	620-5105	SubAssembly, Back
3	830-0051	Fastener, 1/4 Turn
4	815-4073	Right Side Plastic
5	076-0104	Lisa/Macintosh XL Softswitch Assembly
6	620-6112	Glare Screen Assembly
7	815-4074	Left Side Plastic
8	661-96155	Macintosh Mouse
y.	699-8001	Rubber Coated Mouse Ball
10	661-93109	Lisa/Macintosh XL Keyboard



tappia computar





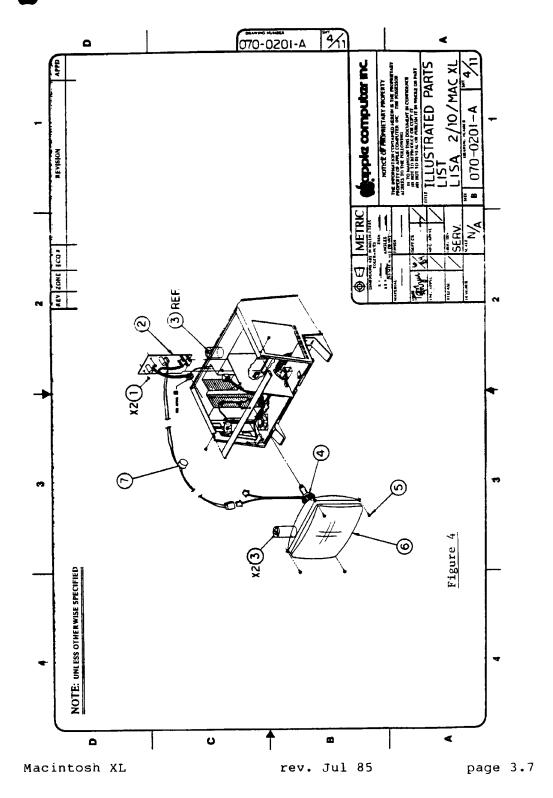


MACINTOSH XL CHASSIS 4 (Figure 3)

Item	Part No.	Description
1	661-73172	Macintosh XL Power Supply
2	815-4090	Bottom Pan
3	430-3001	Screw Tap 6-20x0.375, Bottom Pan
4	661-76156	Micro Disk Mech Assembly
5	661-93176	Macintosh XL Hard Disk Assembly



Capple computer





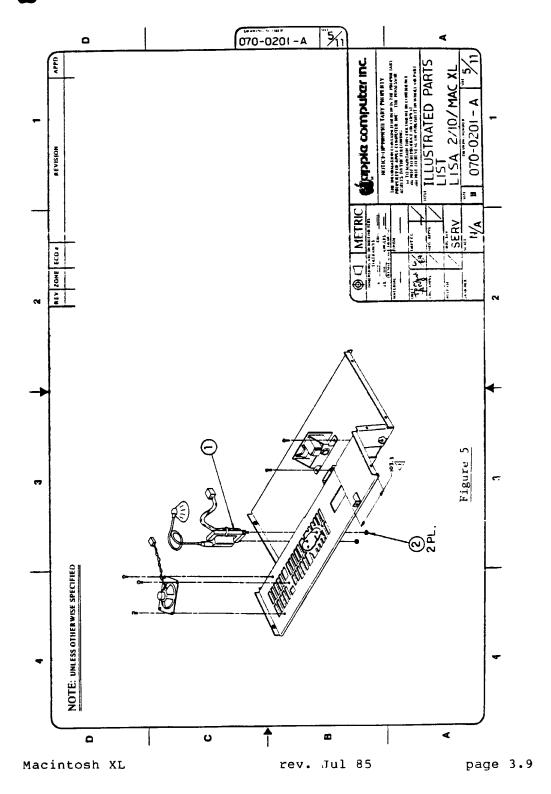
rapple computer

MACINTOSH XL VIDEO ASSEMBLY (Figure 4)

Item	Part No.	Description
1	400-1603	Video Board Screw, 6-32x3/16
2	661-93107	Lisa/Macintosh XL Video Board
3	825-4002	Label, Danger
4	159-0015	Magnet, Yoke, Trim
	159-0020	Magnet, Yoke, Yellow
	159-0021	Magnet, Yoke, Red
	159-0022	Magnet, Yoke, Green
	159-0023	Magnet, Yoke, Blue
Ď	450-0020	Serrated Washer, CRT 8-32x0.375
6	076-0105	Lisa/Macintosh XL CRT Yoke Assembly
7	699-0346	Transformer



gappie computer







MACINTOSH XL VIDEO ASSEMBLY (Figure 5)

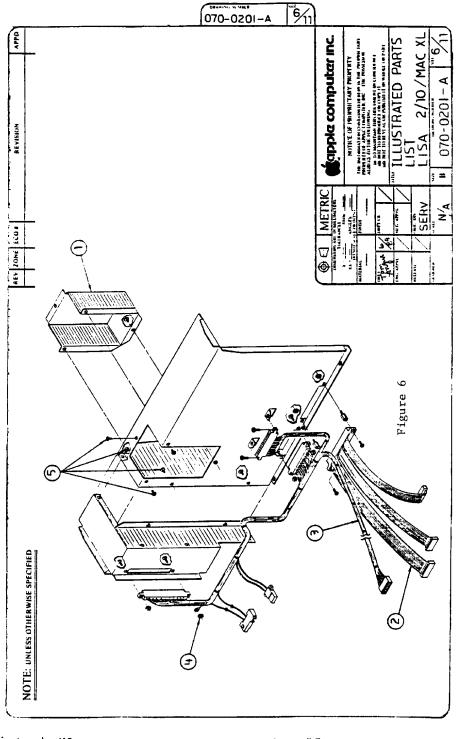
Item	Part No.	Description
1	076-0106	Lisa/Macintosh XL Flyback Transformer
2	835-0181	Nut/Washer Assembly M3 0.5, Lisa/Macintosh XL Flyback

rev. Jul 85 page 3.10 Macintosh XL





Eabble combater



Macintosh XL rev. Apr 85 page 3.11





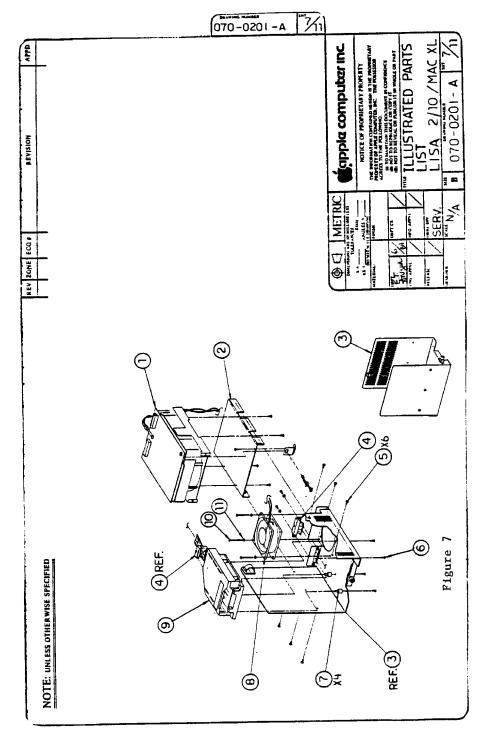
MACINTOSH XL CHASSIS 1 (Figure 6)

Item	Part No.	Description
1	805-4008	CRT Cup
2	591-0014	Drive Cable, Macintosh XL
3	591-0020	Power Cable, 2.0/Macintosh XL
4	835-0150	Nut, Washer Assembly Card Cage Chamber
5	400-1603	Video Board Screw, 6-32x3/16

Macintosh XL rev. Apr 85 page 3.12



apple computer



Macintosh XL rev. Apr 85 page 3.13





MACINTOSH XL DISK DRIVE ASSEMBLY (Figure 7)

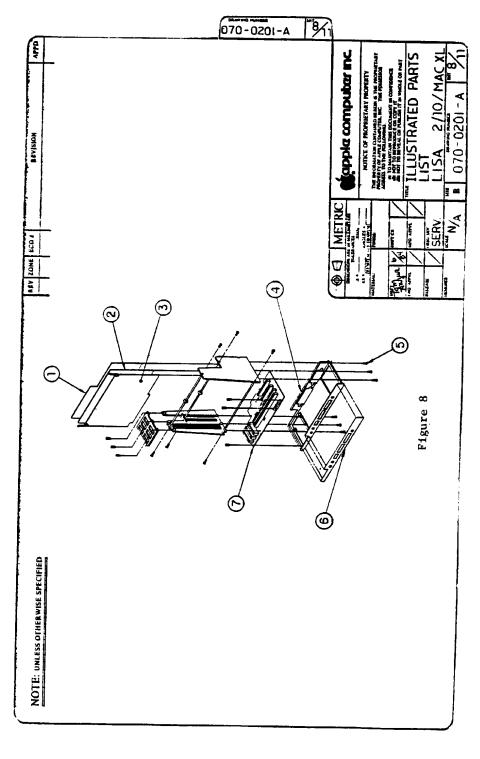
Item	Part No.	Description
1	661-93176	Macintosh XL Hard Disk Assembly
2	805-4054	Micro Disk Drive Carrier Shelf
3	805-4052	Micro Disk Drive Carrier
4	591-0017	Micro Disk Extender Cable
5	400-3604	Micro Disk Drive Screw, 6-32 x 1/4
6	410-2306	Micro Disk Carrier Bottom Screw,
		M3x5x6mm
7	860-0009	Micro Disk Standoff
8	600-0030	Macintosh XL Fan
9	661-76156	Micro Disk Assembly
10	406-1618	Fan Screw 6-32xl
11	860-0251	Fan, Internal Tooth #6

rev. Apr 85 page 3.14 Macintosh XL





computer



Macintosh XL rev. Apr 85 page 3.15



rapple computer

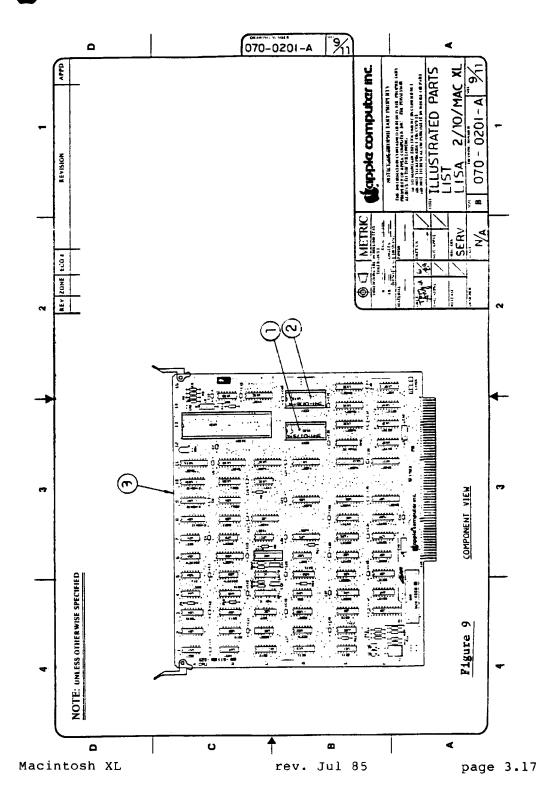
MACINTOSH XL CARD CAGE (Figure 8)

Item	Part No.	Description
1	661-93105	Lisa/Macintosh XL Memory Board
2	661-93103	Lisa/Macintosh XL CPU Card
3	661-93171	Macintosh XL I/O Board
4	805-4051	Macintosh XL Card Cage Chassis
5	400-1405	Card Cage Screw, 4-40x5/16
6	825-4052	Label, Connector
7	661-93170	Macintosh XL Motherboard





Eapple computer







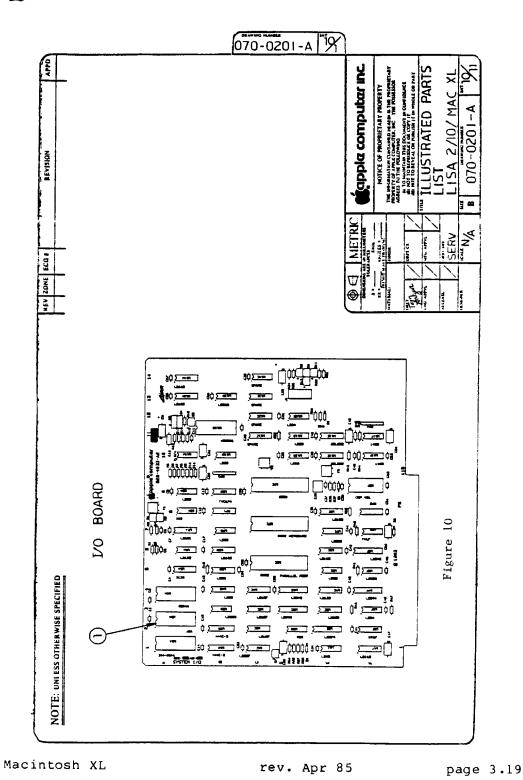
LISA/MACINTOSH XL CPU BOARD (Figure 9)

Item	Part No.	Description
1 2	341-0175 341-0176	Boot ROM, High 64K Boot ROM, Low 64K
3	661-93103	Lisa/Macintosh XL CPU Board

Macintosh XL rev. Jul 85 page 3.18



apple computer







LISA/MACINTOSH XL I/O BOARD (Figure 10)

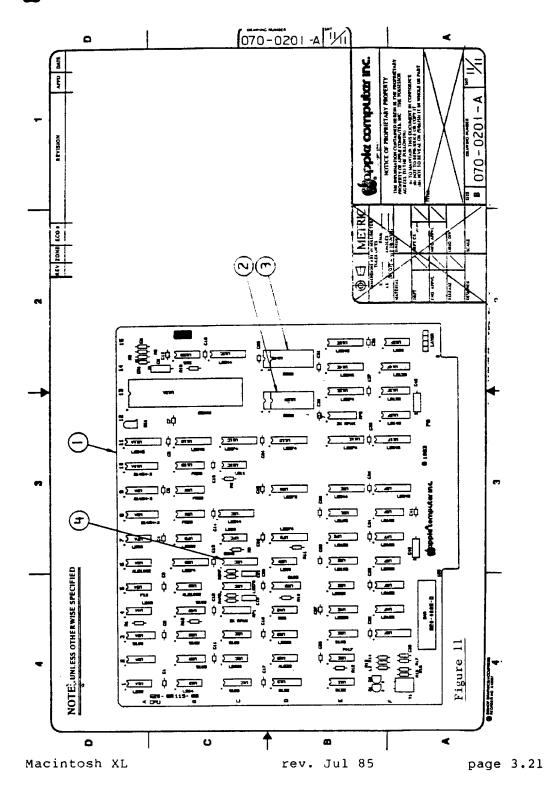
Item	Part No.	Description
1	341-0281	Disk Controller ROM, Macintosh XI

rev. Jun 85 page 3.20 Macintosh XL





mapple computer







LISA/MACINTOSH XL - MODIFIED CPU CARD (Figure 11)

Item	Part No.	Description
1	661-0298	Macintosh XL Modified CPU Card
2	341-0347	Boot ROM, High
3	341-0346	Boot ROM, Low
4	341-0348	Video ROM

FINIS